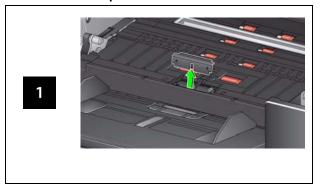
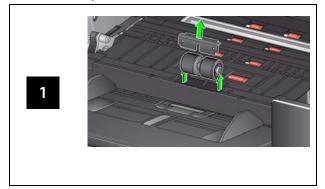
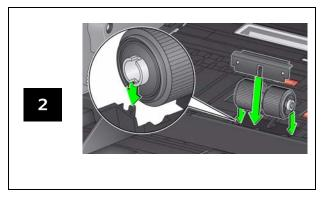
Replace pre-separation pad Replace separation roller

Pre-separation Pad



Separation Roller





See the User's Guide for feed module and front transport roller replacement procedures.

Supplies and Accessories

CAT No.	Description	
129 9676	Feeder Consumables Kit	
136 4421	Black Background Strip	
896 5519	Staticide Wipes for Kodak Scanners	
169 0783	Transport Cleaning Sheets	
853 5981	Roller Cleaning Pads	
818 3386	Black Ink Cartridge	
159 6832	Red Ink Cartridge	
176 3325	Flatbed Background	
CAT No.	Accessories	
132 4391	Printer Accessory	
189 4351	A3 Flatbed Accessory	
Part No.*	Accessories	
9E5146	Printer Carrier	

To order supplies contact your reseller or go to: www.kodak.com/go/scannersupplies

*Part numbers must be ordered from Parts Services. In the United States call:1-800-431-7278

IMPORTANT:

- The Roller Cleaning Pad contains sodium lauryl ether sulfate which can cause eye irritation. Refer to the MSDS for more information.
- Staticide Wipes contain isopropanol which can cause eye irritation and dry skin. Wash your hands with soap and water after performing maintenance procedures. Refer to the Material Safety Data Sheet (MSDS) for more information (www.kodak.com/go/MSDS).

EASTMAN KODAK COMPANY 343 State Street / Rochester, NY 14650 U.S.A. A-61773 / Part #5K2094 March 2013 © Eastman Kodak Company, 2013 TM: Kodak



i2900 Scanner



Reference Guide

Kodak Service & Support

www.kodak.com/go/disupport

1.800.822.1414

(US&C only; all other regions, contact your local Kodak Support Center)

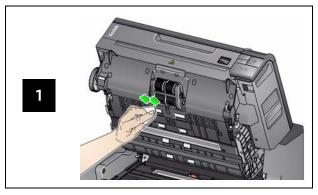
When contacting support, have the following available:

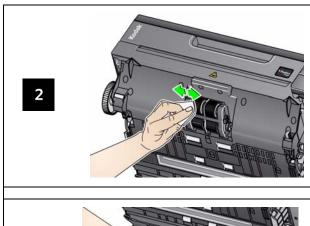
- · A description of your problem
- Scanner model and serial number
- · Computer configuration
- Software application you are using

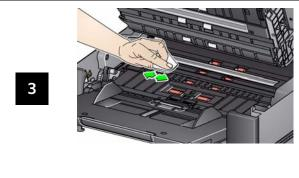
Codes

Code	LED	Explanation
U1	Red	Check the imaging guides.
U2	Red	Ink cartridge missing.
U3	Red	Document too long.
U6	Red	Scanner cover open.
U7	Red	 Too much paper is in the input tray. The feed module is not inserted properly.
U8	Red	Multifeed stop.
U8	Green flash	Multifeed paused; waiting for user input.
U9	Red	Document jam or the paper path is blocked.
U41, U42	Red	Calibration failed. Try the calibration again. If it fails again, call Service.
U51	Red	Timeout: USB disconnected while scanner was running. Rescan documents.
U52	Red	Timeout. Rescan documents.
U53	Red	USB speed is not supported. Be sure you are using a USB 2.0 (or higher) connection.
U55	Red	USB events over threshold. Rescan documents.
U56	Red	Image capture already started. Rescan documents.
U57	Red	Image footer is missing. Rescan documents.
Е	Red flash	 Be sure all cables are connected properly. Turn power off and then on again. If problem persists, call Service.

Clean the transport, rollers and background strips







Running a transport cleaning sheet and clean the imaging guides

