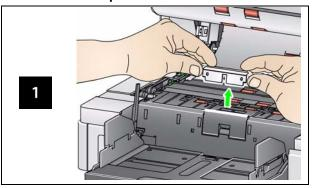
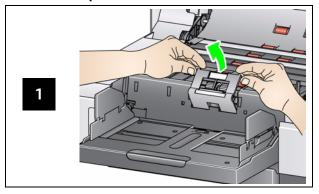
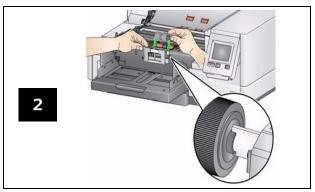
## Replace pre-separation pad Replace separation roller

#### **Pre-separation Pad**



#### **Separation Roller**





See the User's Guide for feed module replacement procedures.

### **Supplies and Accessories**

CAT No.	Description		
832 7538	Feeder Consumables Kit		
838 7938	Extra-Large Feeder Consumables Kit		
146 2415	Extra-Extra-Large Feeder Consumables Kir		
844 5280	Feeder Kit for Ultralightweight Paper		
834 8054	Image Guide Set (without Printer)		
871 4438	Image Guide Set (with Printer)		
808 8239	Flippable Background (without Printer)		
800 0853	Flippable Background (with Printer)		
166 7641	i5850 Flippable Background (without		
404.000=	Printer)		
161 2605	i5850 Flippable Background (with Printer)		
183 3946	66.04 cm (26 in.) document extender		
162 6803	76.2 cm (30 in.) document extender		
149 8476	86.36 cm (34 in.) document extender		
167 3953	Manual Feed Shelf (i5250/i5650 Scanners)		
169 4256	Manual Feed Shelf (i5850 Scanner)		
118 5859	Lead Edge Alignment Exit Tray Accessory		
150 9546	Controlled Dual Stacking Accessory		
140 8756	Enhanced Printer Accessory / i5000 Series		
121 3743	i5850 Enhanced Printer Accessory (Front and Rear)		
125 7633	Printer Ink Blotters		
818 3386	Enhanced Printer Black Cartridge		
159 6832	Enhanced Printer Red Cartridge		
176 3218	Enhanced Printer: Ink Cartridge Carrier		
896 5519	Staticide Wipes for Kodak Scanners*		
169 0783	Transport Cleaning Sheets		
853 5981	Roller Cleaning Pads		
826 6488	Brillianize Detailer Wipes		

<sup>\*</sup> Staticide Wipes are not available in all countries. Brillianize Detailer Wipes should be used if Staticide Wipes are not available.

Kodak Alaris Inc. 2400 Mount Read Blvd. Rochester, NY 14615 © 2016 Kodak Alaris Inc. All rights reserved A-61847/ Part #5K4569 March 2016

The Kodak trademark and trade dress are used under license from Eastman Kodak Company.



#### i5250/i5650/i5850 Scanners



**Reference Guide** 

The illustrations in this guide may look different than your scanner model. However, the procedures are the same, unless otherwise noted.

### **Support Information**

www.kodakalaris.com/go/IMcontacts

When contacting support, have the following available:

- · A description of your problem
- Scanner model and serial number
- · Computer configuration
- Software application you are using

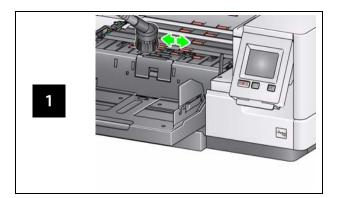
## **Cleaning Frequency Chart**

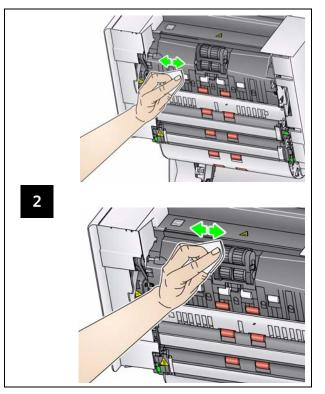
Procedure	Start of day	Middle of Shift	Start of new shift
Vacuum output tray and input areas (input elevator and transport)	X		
Clean all rollers; including feed module	х		х
Run transport cleaning sheet	х		х
4 Clean imaging guides	Х	Х	Х

#### IMPORTANT:

- ☐ The Roller Cleaning Pad contains sodium lauryl ether sulfate which can cause eye irritation. Refer to the MSDS for more information.
- Staticide Wipes contain isopropanol which can cause eye irritation and dry skin. Wash your hands with soap and water after performing maintenance procedures. Refer to the Material Safety Data Sheet (MSDS) for more information (www.kodakalaris.com/go/MSDS).

## **Cleaning the transport and rollers**





# Running a cleaning sheet and cleaning the imaging guides

